

National Endoscopy Database (NED)

Data process and screenshots August 2017

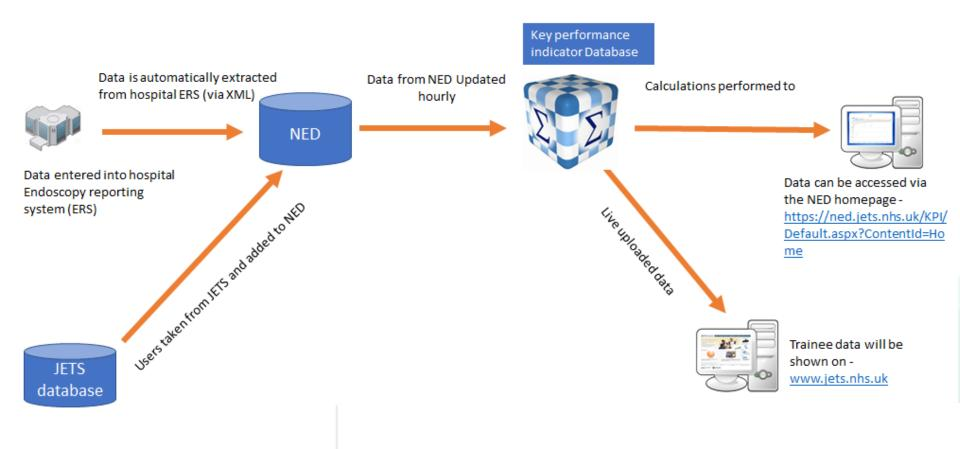
Hosted by



JAG

NED data process

Joint Advisory Group on GI Endoscopy



Hosted by

Royal College of Physicians

Users log in to NED homepage

Joint Advisory Group on GI Endoscopy



Home KPIs Resources Support Your profile

Current user: 4036001

Welcome to NED the National Endoscopy Database

The National Endoscopy Database (NED) will be populated by data extracted automatically from the endoscopy reporting system (ERS) at each endoscopy service. The NED will make the data available in user friendly outputs for clinicians, services and for research purposes.

The aim of the NED is to:

- · Support and enable improved quality assurance in endoscopy
- . Enhance JETS (JAG Endoscopy Training System) removing the need for double data-entry for trainees
- Offer potential for research by providing a central store of information

The endoscopy reporting software suppliers involved in the project and their progress towards being NED compliant can be found in the resources tab.

The NED is being developed by JAG with support of several other societies and colleges.





Logout

Hosted by





Unsedated Procedures

Comfort Score

Greater than recommended dose

Individual endoscopist can view all their data in table form

Co	ountry → Organisations → Trust → Unit → Endoscopisi	i			
	KPI Data	Plot KPI Data		Activity Data	
	Endoscopist	'			
	Endoscopist 10625	▼			
	KPI		2015	2016	2017
0	Procedure Count			178	137
0	D2 intubation rate			61.8	95.6
0	J manoeuvre rate			96.1	96.4
0	Median dose of Pethidine <70				
0	Median dose of Pethidine >=70				
0	Median dose of Midazolam <70			2	2
0	Median dose of Midazolam >=70			2	1.5
0	Median dose of Fentanyl <70			75	50
0	Median dose of Fentanyl >=70			50	25

41.0

2.2

0

41.6

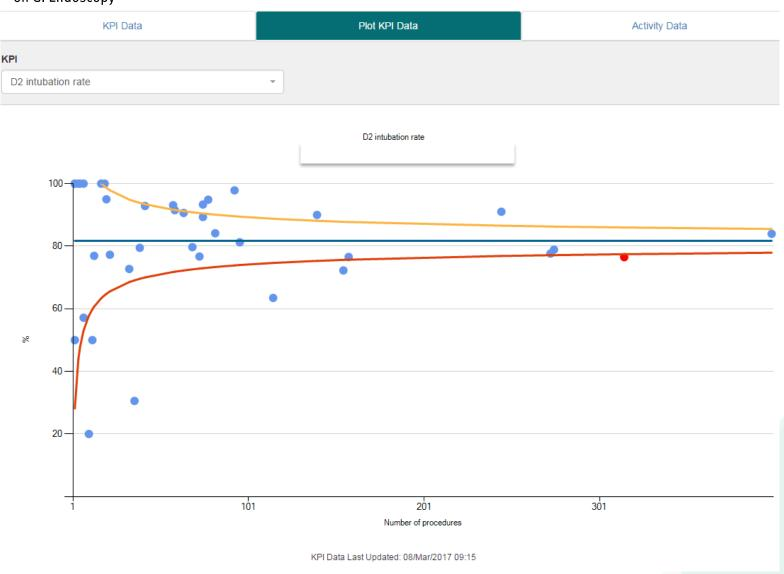
1.5

0

JAG

Joint Advisory Group
on GI Endoscopy

Endoscopists can also view outputs in various formats e.g. funnel plots





Comfort Score

Nominated trust leads will be able to see all

2016

	Joint Advisory Group on GI Endoscopy	data (over					in th	neir s	ervi	ce		
	KPI	\$	Aug 2017	Jul 2017 [♦]	Jun 2017 [♦]	May 2017 [♦]	Apr 2017	Mar 2017 [♦]	Feb 2017	Jan 2017 [♦]	Aug 2016	
0	Procedure Count		62	525	466	494	432	562	465	504	509	
θ	D2 intubation rate		98.4	93.1	95.5	95.1	94.4	92.9	95.9	95.6	14.7	

0	Procedure Count	62	525	466	494	432	562	465	504	509	163
0	D2 intubation rate	98.4	93.1	95.5	95.1	94.4	92.9	95.9	95.6	14.7	95.7
_											

0	D2 intubation rate	98.4	93.1	95.5	95.1	94.4	92.9	95.9	95.6	14.7	95.7
0	J manoeuvre rate	96.8	93.3	95.5	96.0	95.6	93.6	95.1	94.4	94.7	93.3

0	J manoeuvre rate	96.8	93.3	95.5	96.0	95.6	93.6	95.1	94.4	94.7	93.3
0	Median dose of Pethidine <70										
_											

0	Median dose of Pethidine <70					
0	Median dose of Pethidine >=70					

	Wedian dose of Fedhane 476										
•	Median dose of Pethidine >=70										
•	Median dose of Midazolam <70	2	2	2	2	2	2	2	2	2	2
0	Median dose of Midazolam >=70	2	1.5	1.5	2	2	2	2	1.5	2	2
0	Median dose of Fentanyl <70	50	50	50	50	50	50	50	50	50	50

0	Median dose of Pethidine >=70										
•	Median dose of Midazolam <70	2	2	2	2	2	2	2	2	2	2
•	Median dose of Midazolam >=70	2	1.5	1.5	2	2	2	2	1.5	2	2
0	Median dose of Fentanyl <70	50	50	50	50	50	50	50	50	50	50
0	Median dose of Fentanyl >=70	37.5	50	25	25	25	31.2	25	50	25	50
0	Unsedated Procedures	45.2	43.0	42.9	44.3	43.5	42.3	39.8	46.4	44.4	46.0
0	Greater than recommended dose	1.6	1.3	0.9	0.8	0.7	1.1	0.4	1.0	1.0	1.8

0.4

0.9

0.7

0.2

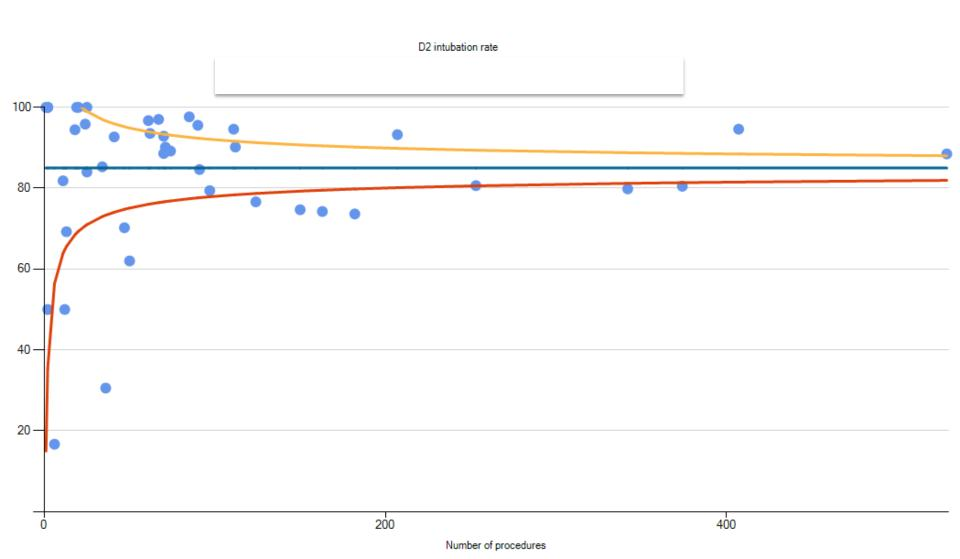
8.0

0.4

0.2



Leads can then drill down to view specific KPIs



JAG Joint Advisory Group on GI Endoscopy

For trainees – procedural data will be populate lists on JETS

JETS JAG Endoscopy Training System

Home Courses ▼ ePortfolio ▼ Download Centre Stop Impersonating Lock

Endoscopy Lists

Click row to open	training list data entry page				Add	New List
Session Id	Trainee	Trainer	List Type	Date	Status	
14605408c	Matt Rutter		Service	06 Mar 2017	Complete	<u></u>
14608308c	Matt Rutter		Service	06 Mar 2017	Complete	3
14579608s	Matt Rutter		Service	28 Feb 2017	Complete	9
14566108c	Matt Rutter		Service	27 Feb 2017	Complete	3
14571208c	Matt Rutter		Service	27 Feb 2017	Complete	9
14552008c	Matt Rutter		Service	23 Feb 2017	Complete	3
14491908s	Matt Rutter		Service	13 Feb 2017	Complete	9
14496108c	Matt Rutter		Service	13 Feb 2017	Complete	3
14459808c	Matt Rutter		Service	06 Feb 2017	Complete	<u></u>
14455008c	Matt Rutter		Service	06 Feb 2017	Complete	<u> </u>
14443108c	Matt Rutter		Dedicated	02 Feb 2017	Incomplete	9
14440208c	Christopher Wells	Matt Rutter	Dedicated	02 Feb 2017	Incomplete	<u> </u>
14383708c	Matt Rutter		Service	23 Jan 2017	Complete	<u></u>
14379508s	Matt Rutter		Service	23 Jan 2017	Complete	<u> </u>
14342908c	Matt Rutter		Service	16 Jan 2017	Complete	<u></u>
14346508s	Yuksel Gercek	Matt Rutter	Dedicated	16 Jan 2017	Incomplete	<u>_</u>
14327308c	Matt Rutter		Service	12 Jan 2017	Complete	<u></u>
14304408c	Matt Rutter		Service	09 Jan 2017	Complete	<u>_</u>
14309008c	Matt Rutter		Service	09 Jan 2017	Complete	<u></u>
14293208c	Matt Rutter		Service	05 Jan 2017	Complete	<u> </u>
123						

Padlock indicates data is uploaded from NED rather than manually added.